

Style Set 1 Illustration Sheet for Garment Designer

Welcome to Style Set 1

This set provides you with 45+ additional style elements that will work and match with the original Garment Designer and other Style Set files.

Key to Style Information/Illustrations

Red Lines/Curves: Show you new points involved in the style, plus the segments (either straight or curved) that exist with the style. Use this information to assist you in choosing styles for custom design ideas.

Black/Red Lines: Show you the pattern built through the combination of style menus.

Combination: The style menu options chosen for the style shown. Use these as inspiration.

Illustration: Drawn illustration of the garment for inspiration.

Comments: Helpful information about the style.

Thanks to Taylor Caldwell, Mesa College, San Diego student who assisted with the Illustrations as part of her Work Experience program.

Thanks also to Sonia Barton for overseeing the Style Set 1 Help Sheet project.

Style Set 1

©1998 - 2013, All Rights Reserved
Susan Lazear, Cochenille Design Studio
Encinitas, CA 92023-5604
www.cochenille.com info@cochenille.com



Installation:

Double-click on the Style Set 1 installer file found on the CD you have received with this package. Follow the prompts. Various files will be updated in your Garment Designer folder.

Note:

- 1. If you purchased the Style Set 1 at the same time as your Garment Designer, it might have been included on your Garment Designer CD for easier installation. It will install when you install your Garment Designer.
- 2. It is highly recommended that you only have one copy of Garment Designer on your computer. This will avoid confusing the Installer.
- 3. With the millions of combinations of styles now available in Garment Designer (with Style set 1 & 2), it is likely that there is a style combination that simply cannot work, or doesn't work properly. This booklet should alert you to known impossibilities. Please contact Cochenille if you have any problems or questions.

Contact: techsupport@cochenille.com if you have any questions.

Bolero Angle

Combination:

Category: Top Top Group: Basic Top Style: Bolero Angle Shoulder: Sloped Neck Group: Round Neck Style: Standard

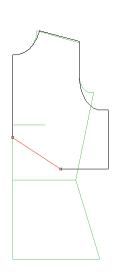
Darts: None

Sleeve Group: Sleeveless Armhole: Standard

Comments:

• Garment Length is measured to the lower side seam points.

 Most of the Asymmetrical neck styles will extend straight from the CF line (as opposed to continuing on the angle).







Bolero Curve

Combination:

Category: Top Top Group: Basic Top Style: Bolero Angle Shoulder: Sloped Neck Group: Round Neck Style: Standard

Darts: None

Sleeve Group: Sleeveless Armhole: Standard

Comments:

 Garment Length is measured to the lower side seam points.

 Most of the Asymmetrical neck styles will extend straight from the CF line (as opposed to continuing on the angle).

Category: Top Group: Basic

Camisole

Combination:

Category: Top Top Group: Basic Top Style: Camisole Shoulder: Sloped Neck Group: Round Neck Style: Standard

Darts: None

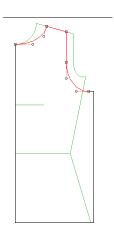
Sleeve Group: Sleeveless

Armhole: Standard



Garment Length is measured from high shoulder

to hem



Shirttail

Combination:

Category: Top
Top Group: Basic
Top Style: Shirttail
Shoulder: Sloped
Neck Group: Round
Neck Style: Standard

Darts: None

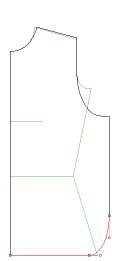
Sleeve Group: Sleeveless

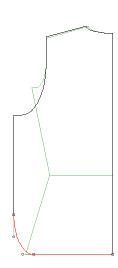
Armhole: Standard


Comments:

 Garment Length is measured to the lower front hem.









Category: Top Group: Basic

Square Tail

Combination:

Category: Top
Top Group: Basic
Top Style: Square Tail
Shoulder: Sloped
Neck Group: Round
Neck Style: Standard

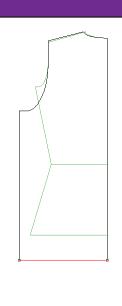
Darts: None


Sleeve Group: Sleeveless Armhole: Standard



Garment Length is measured to the lower front center.







Angle Up Top

Combination:

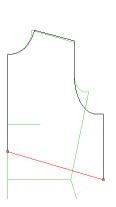
Category: Top Top Group: Basic Top Style: Top Angle Up Shoulder: Sloped Neck Group: Round

Neck Style: Standard

Darts: None

Sleeve Group: Sleeveless Armhole: Standard

- Garment Length is measured to the lower side seam points.
- Most of the Asymmetrical neck styles will extend straight from the CF line (as opposed to continuing on the angle).



Category: Top Group: Contoured

Contoured Bolero Angle

Combination:

Category: Top

Top Group: Contoured Top Style: Bolero Angle Shoulder: Sloped Neck Group: V

Neck Group: V Neck Style: High Darts: None

Sleeve Group: Sleeveless Armhole: Standard


Comments:

• Garment Length is measured to the lower side seam points.

Most of the Asymmetrical neck styles will extend straight from the CF line (as opposed to continuing on the

angle).







Combination:

Category: Top


Top Group: Contoured Top Style: Bolero Curve Shoulder: Sloped Neck Group: Round Neck Style: Standard

Darts: None

Sleeve Group: Separate Sleeve Style: Set-In Standard


Combo: None Armhole: Standard Sleeve Shape: Tapered Sleeve Length: Short

- Garment Length is measured to the lower side seam points.
- Most of the Asymmetrical neck styles will extend straight from the CF line (as opposed to continuing on the angle).



Category:Top

Top Group: Contoured



Contoured Peplum

Combination:

Category: Top


Top Group: Contoured Top Style: Peplum Shoulder: Sloped Neck Group: Round Neck Style: Standard

Darts: None

Sleeve Group: Sleeveless Armhole: Standard



 Garment Length is measured to the lower center hem.



Contoured Semi-Fit

Combination:

Category: Top

Top Group: Contoured Top Style: Semi-Fitted Shoulder: Sloped Neck Group: Round Neck Style: Standard

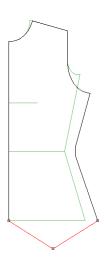
Darts: None

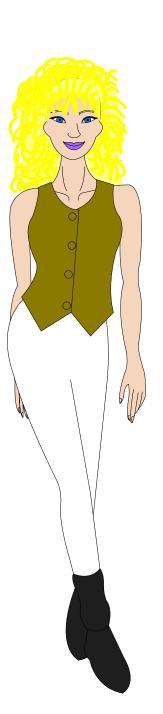
Sleeve Group: Sleeveless Armhole: Standard

Comments:

Garment Length is measured to the lower center hem.







Contoured Tip I

Combination:

Category: Top

Top Group: Contoured

Top Style: Tip 1V Shoulder: Sloped Neck Group: Round Neck Style: Standard

Darts: None

Sleeve Group: Sleeveless Armhole: Standard

- Garment Length is measured to the center front point.
- Most of the Asymmetrical neck styles will extend straight from the CF line (as opposed to continuing on the angle).

Vest Tip 2 Long

Combination:

Category: Top Top Group: Vest Top Style: Tip 2 Long Shoulder: Sloped Neck Group: Round Neck Style: Standard

Darts: None

Sleeve Group: Sleeveless Armhole: Standard

Comments:

• Garment Length is measured to the lower center front point.

 Most of the Asymmetrical neck styles will extend straight from the CF line (as opposed to continuing on the angle).

Vest Tip 2


Combination:

Category: Top
Top Group: Vest
Top Style: Tip 2
Shoulder: Sloped
Neck Group: Round
Neck Style: Standard

Darts: None

Sleeve Group: Sleeveless Armhole: Standard

- Garment Length is measured to the lower center front point.
- Most of the Asymmetrical neck styles will extend straight from the CF line (as opposed to continuing on the angle).



Category: Dress

Top Group: Contoured



Contoured Center Round Hem

Combination:

Category: Dress

Dress Group: Contoured

Dress Style: Center Round Hem

Shoulder: Sloped Neck Group: Round Neck Style: Standard

Darts: None

Sleeve Group: Sleeveless Armhole: Standard

Comments:

 Garment Length is measured to the lower side seam points.

Most of the Asymmetrical neck styles will extend

straight from the CF line (as opposed to continuing on the

angle).



Combination:

Category: Dress

Dress Group: Contoured Dress Style: Semi-Fitted

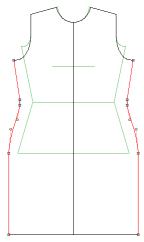
Shoulder: Sloped Neck Group: Round Neck Style: Standard

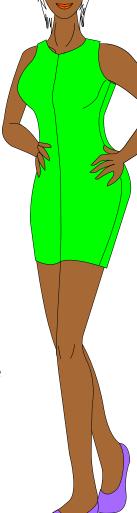
Darts: None

Sleeve Group: Sleeveless Armhole: Standard

Comments:

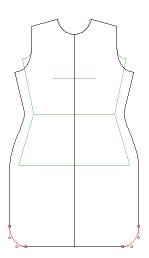
• Garment Length is measured to the lower side seam points.





Category: Dress 7

Top Group: Contoured



Contoured Side Round Hem

Combination:

Category: Dress

Dress Group: Contoured Dress Style: Side Round Hem

Shoulder: Sloped Neck Group: Round Neck Style: Standard

Darts: None

Sleeve Group: Sleeveless Armhole: Standard

Comments:

• Garment Length is measured to the lower center front hem points.



Necklines: Collar-Style



Foldback I Collar

Combination:

Category: Top Top Group: Basic Top Style: Semi-Fitted Shoulder: Sloped

Neck Group: Collar-Style Collar Style: Foldback 1

Darts: None

Sleeve Group: Separate Sleeve Style: Set-In Standard

Combo: None Armhole: Standard Sleeve Shape: Tapered Sleeve Length: Medium



• This is the widest fold-back collar of the group.

• If you would like an asymmetrical neckline, you will need to create it manually using symmetry.



Combination:

Category: Top Top Group: Basic Top Style: Semi-Fitted Shoulder: Sloped

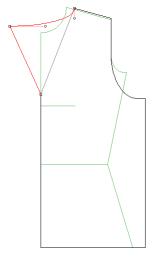
Neck Group: Collar-Style Collar Style: Foldback 2


Darts: None

Sleeve Group: Sleeveless Armhole: Standard

Comments:

 If you would like an asymmetrical neckline, you will need to create it manually using symmetry.





Necklines: Collar-Style



Foldback 3 Collar

Combination:

Category: Top Top Group: Basic Top Style: Semi-Fitted Shoulder: Sloped

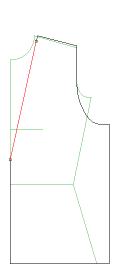
Neck Group: Collar-Style Collar Style: Foldback 3

Darts: None

Sleeve Group: Sleeveless Armhole: Standard

- This is the narrowest of the fold-back collars in this set.
- If you would like an asymmetrical neckline, you will need to create it manually using symmetry.

Necklines:V



Very Low V

Combination:


Category: Top Top Group: Basic Top Style: Semi-Fitted Shoulder: Sloped Neck Group: V Neck Style: Very Low

Darts: None

Sleeve Group: Sleeveless Armhole: Standard

Comments:

• This style might need a modesty piece or should be worn over another garment.



Necklines: Asymmetrical



Straight Asymmetrical

Combination:

Category: Top Top Group: Basic Top Style: Semi-Fitted Shoulder: Sloped

Neck Group: Asymmetrical

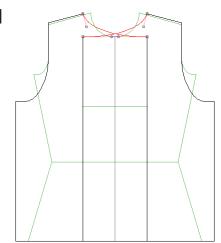
Neck Style: Straight

Darts: None

Sleeve Group: Sleeveless Armhole: Standard



• This neckline is quite high and straight across the



V Assymetrical

Combination:

Category: Top Top Group: Basic Top Style: Semi-Fitted Shoulder: Sloped

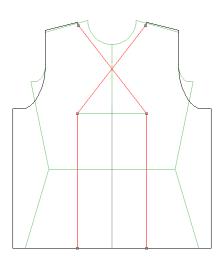
Neck Group: Asymmetrical


Neck Style: V Darts: None

Sleeve Group: Sleeveless Armhole: Standard




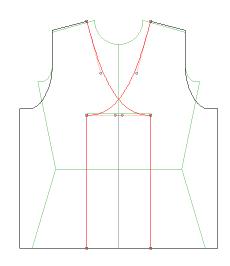
 Most of the Asymmetrical neck styles will extend straight from the CF line (as opposed to continuing on the angle).





Necklines: Asymmetrical





V Curve Assymetrical

Combination:

Category: Top Top Group: Basic Top Style: Semi-Fitted Shoulder: Sloped

Neck Group: Asymmetrical

Neck Style: V Curve

Darts: None

Sleeve Group: Sleeveless Armhole: Standard

Comments:

• Most of the Asymmetrical neck styles will extend straight from the CF line (as opposed to continuing on the angle).

Necklines: Specialty



Narrow Funnel

Combination:

Category: Top
Top Group: Basic
Top Style: Semi-Fitted
Shoulder: Sloped
Neck Group: Specialty
Neck Style: Narrow Funnel

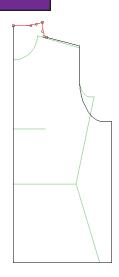
Darts: None

Sleeve Group: Sleeveless Armhole: Standard



If you edit, keep an eye on the curve that extends

up from the shoulder.



Wide Funnel

Combination:

Category: Top
Top Group: Basic
Top Style: Semi-Fitted
Shoulder: Sloped
Neck Group: Specialty
Collar Style: Wide Funnel


Darts: None

Sleeve Group: Separate Sleeve Style: Set-In Standard

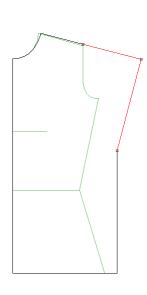
Combo: None Armhole: Standard Sleeve Shape: Tapered Sleeve Length: Medium

Comments:

• If you edit, keep an eye on the curve that extends up from the shoulder.



Sleeve Group: Cap





Angled Cap

Combination:

Category: Top Top Group: Basic Top Style: Semi-Fitted Shoulder: Sloped Neck Group: Round Neck Style: Standard

Darts: None Sleeve Group: Cap Cap Style: Angled

Comments:

 The shoulder seam of a cap-sleeve style must be the same on front and back, thus averaged measurements must be used.



Combination:

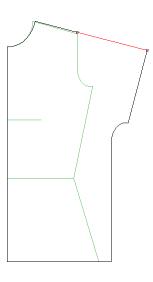
Category: Top Top Group: Basic Top Style: Semi-Fitted Shoulder: Sloped Neck Group: Round Neck Style: Standard

Darts: None Sleeve Group: Cap Cap Style: Straight

Comments:

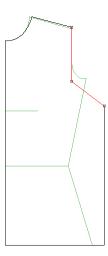
• The shoulder seam of a cap-sleeve style must be the same on front and back, thus averaged measurements must be used.





Sleeve Group: Cap





Full-Fashion Armhole

Combination:

Category: Top Top Group: Basic Top Style: Semi-Fitted Shoulder: Sloped Neck Group: Round Neck Style: Standard

Darts: None

Sleeve Group: Separate Sleeve Style: Full-Fashion

Combo: None Armhole: Standard Sleeve Shape: Tapered Sleeve Length: Long

- This is a common style for knit sweaters and is used both industrially and in hand or machine knitting.
- It may also be used for sewing.